



DATASHEET Thermal Protector SF1

Type series F1









Construction and function

The switch mechanism of Type F1 is comprised of five primary parts: 1) a conductive housing, 2) a steel contact cover with stationary contact, 3) a snap-action spring disc, 4) a movable contact, and 5) a bimetallic disc. The conductive housing and steel contact cover form the enclosure, to lock the self-aligning switch mechanism in place. The cover is insulated from the housing, and closes it to appear like a button cell. The snap-action spring disc is the current transfer element and bears the movable contact. It conducts the current flow and self-heating from the bimetallic disc by exercising consistent, steady contact pressure. The bimetallic disc floats within the thermal protector and the movable contact extends through the center of the bimetallic disc without being welded or riveted. When the rated switching temperature is reached, the bimetallic disc snaps into its inverted position and pushes the spring disc downwards. The contact is abruptly opened and the temperature rise of the device being protected is disrupted. If the ambient temperature then falls, the bimetallic disc snaps back into its original position, and the contact is once again closed. The thermal protector may be covered with insulation, mounted into another housing, or left uninsulated. See specifications and ranges described below.

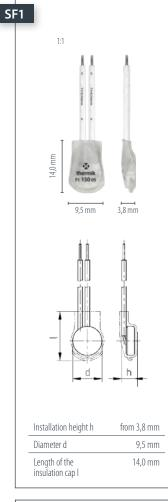


Features:

Specially flat design	to fit closely built-up circuits
Quick response sensitivity	Featured by small protector mass and the metal-housing
Excellent long term performance	due to instantaneous switching, fine silver contacts, constant contact resistance and to electrically as well as mechanically unstressed bimetallic disc, reproducible switching temperature values
Instantaneous switching	with always constant contact pres- sure up to the nominal switching point, resulting in low contact stress
Very short bounce times	< 1 ms
Temperature resistance	by use of high temperature resistant materials and components

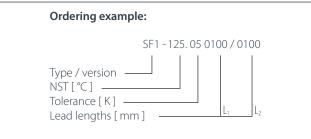
Technical Data Type SF1

The listed products are an extract from our standard range. Other versions and customised manufacturing are available upon request.



Nominal switching temperature (NST) in 5 °C increments		70 °C - 180 °C
Tolerance (standard)		±2,5 K/±5 k
Reverse Switch Temperature	UL	≥ 35° C (≤ 80° C NST)
(defined RST is possible at the customer's request)		-35 K ± 15 K (≥ 85°C ≤ 180° C NST
	VDE	≥ 35 °C
Installation height		from 3,8 mm
Diameter		9,5 mm
Length of the insulation cap		14,0 mn
Resistance to impregnation *		suitable
Suitable for installation in protection class		+
Pressure resistance to the switch housing *		150 N
Standard connection		Lead wire 0,25 mm ² / AWG22
Available approvals (please state)		IEC; ENEC; VDE; UL; CSA; CQ
Operational voltage range AC		up until 500 V A
Rated voltage AC		250 V (VDE) 277 V (UL
Rated current AC cos φ = 1.0/cycles		2,5 A / 10.00
Rated current AC cos φ = 0.6/cycles		1,6 A / 10.00
Max. switching current AC cos $\varphi = 1.0$ /cycles		6,3 A / 3.00
High voltage resistance		2,0 k ¹
Total bounce time		< 1 m
Contact resistance (according to MIL-STD. R5757)		≤ 50 mΩ
Vibration resistance at 10 60 Hz		100 m/s

Type: Normally closed; resets automatically; with connector cables; with or without epoxy; insulation: Mylar®-Nomex®



More varieties of the type series F1:

• UM1 – with crimped/soldered connections (incl. customer specific connections)

- PM1 with plug connections (incl. customer specific connections)
- CM1 with connector cables; without insulation
- $\bullet \, \text{SM1}-\text{with connector cables; insulation: Mylar}^{\circledast}-\text{Nomex}^{\circledast}$
- CF1 with or without epoxy; without insulation



 Trade mark
 thermik

 Type / version
 F1

 NST [°C] . Tolerance [K]
 125.05

www.thermik.de/en/data/UM1 www.thermik.de/en/data/PM1 www.thermik.de/en/data/CM1 www.thermik.de/en/data/SM1 www.thermik.de/en/data/CF1



Thermik Gerätebau GmbH

Salzstraße 11 · 99706 Sondershausen · Germany TEL.: 0049 (0)3632-54 12 - 0 · FAX: 0049 (0)3632-54 12 49 100 www.thermik.de/en